

OUR STORY

Welcome to Móveis Casa da Serra.

A dream arose more than 30 years ago, and with that, the desire to develop products and offer stories, moments, memories and care. Today, this d ream is passed on to generations and shares comfort, stories and moments lived with joy in the family.

We currently serve the AMERICAS AND EUROPE. Our experience with this market started in 1988. Working closely with our export sector, we have made the whole process simple, fast and effective, thus being able to serve any part of the world.

Móveis Casa da Serra, in addition to enjoying comfort, also seeks sophistication and beauty in every detail. With that, we do our part: offer the best product for you.



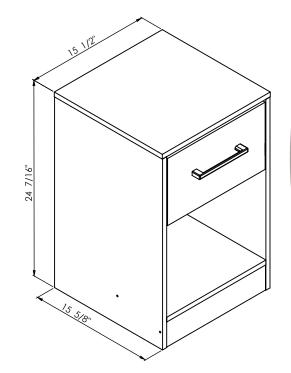
ABOUT US

Located in Bento Gonçalves— RS - Brazil Built area: +5,000 m²
Loading Capacity: 10cont / month
Planning: + 10% per year

- Reforested pine wood;
- MDF / HDF (E1 and CARB P2);
- Products with a mix of materials with certification (FSC);
- Flexible production;
- Dedicated line of wooden chairs;
- High quality painting (Lacquer and High Gloss Lacquer Spray/UV);
- Wax finishing application;
- Specialized development team (Photo, Render, Design and Prototyping);
- Over 15 years of development for the international market.







NIGHTSTAND

- Melamine Particle Board 15mm

- Packaging protected with heat shrinkable plastic

Product Measures: \uparrow 24 %6" \rightarrow 15 %" \nearrow 15 %"

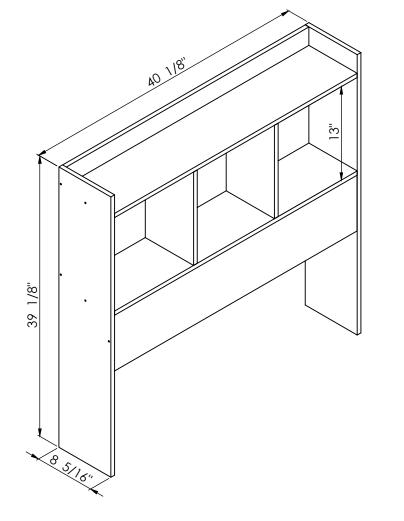
Box Measures: \uparrow 2 ¹⁵/₁₆" \rightarrow 27 ½" \nearrow 16 ¹/₁₆" Volumes: 01 un.

Cubage: 0,0225m³ Gross Weight: 11,7kg



WHITE

ALMOND



HEADBOARD

- Melamine Particle Board 15mm

- Packaging protected with heat shrinkable plastic

Product Measures: \uparrow 39 ½" \rightarrow 40 ½" \nearrow 8 $\frac{5}{16}$ "

Box Measures: \uparrow 2 ¹³/₁₆" \rightarrow 39 ¹⁵/₁₆" \nearrow 17 ¹¹/₃₂"

Volumes: 1 un. Cubage: 0,0321m³ Gross Weight: 17 kg

MATES BED

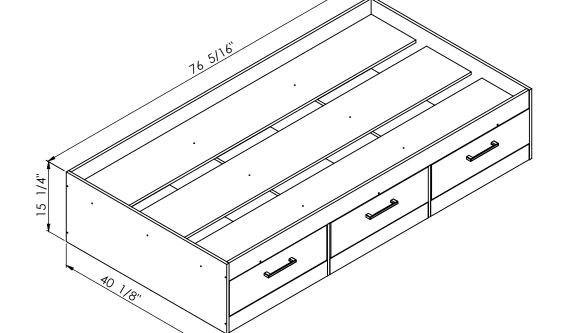
- Melamine Particle Board 15mm

- Packaging protected with heat shrinkable plastic

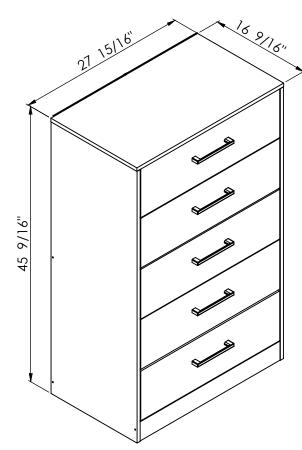
Product Measures: \uparrow 15 ¼" \rightarrow 76 $\frac{5}{16}$ " \nearrow 40 ½"

Box Measures: $\uparrow 4^{13}/_{16}" \rightarrow 82^{1}/_{4}" \nearrow 16^{5}/_{16}"$ Volumes: 1 un. Cubage: 0,1053m³

Peso: 55,2 kg







5DR-CHEST

- Melamine Particle Board 15mm
- Packaging protected with heat shrinkable plastic

Product Measures: \uparrow 45 %6" \rightarrow 27 15%6" \nearrow 16 %6"

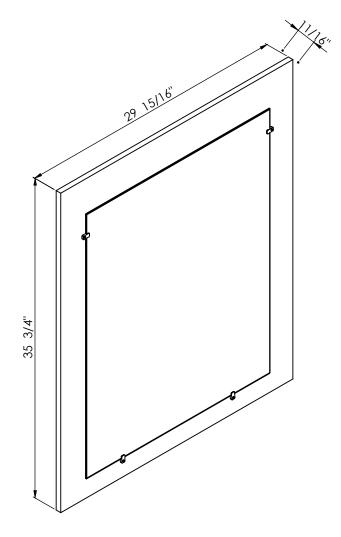
Box Measures:

 $\uparrow 4^{13}/_{16}" \rightarrow 47^{5}/_{16}" \nearrow 17^{9}/_{16}"$

Volumes: 01 un. Cubage: 0,0659m³

Peso: 33,9kg





MIRROR

- Melamine Particle Board 15mm
- Packaging protected with heat shrinkable plastic

Product Measures:

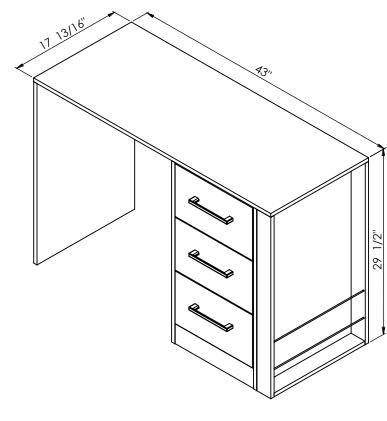
 \uparrow 35 $\frac{3}{4}$ " \rightarrow 29 $\frac{15}{16}$ " \nearrow 0 790 $\frac{11}{16}$ "

Box Measures:

 \uparrow 2 ¼" \rightarrow 38 ¼" \nearrow 31 ½"

Volumes: 01 un. Cubage: 0,0438m³

Peso: 19,7kg



DESK

- Melamine Particle Board 15mm
- Packaging protected with heat shrinkable plastic

Product Measures: \uparrow 29 ½" \rightarrow 43" \nearrow 17 ¹³/₁₆"

Box Measures:

 \uparrow 3 $\frac{1}{16}$ " \rightarrow 46 $\frac{1}{8}$ " \nearrow 18 $\frac{1}{8}$ "

Volumes: 01 un. Cubage: 0,0523m³

Peso: 27,6kg



6DR-DRESSER

- Melamine Particle Board 15mm
- Packaging protected with heat shrinkable plastic

Product Measures:

 \uparrow 28 ¹⁵/₁₆" \rightarrow 45 ³/₁₆" \nearrow 16 ⁹/₁₆"

Box Measures:

 $\uparrow 5 \%6" \rightarrow 47 \%6" \nearrow 17 \%6"$

Volumes: 01 un. Cubage: 0,0746m³

Peso: 40kg

YOUT LINE

TWIN BED

- Melamine Particle Board 15mm
- Packaging protected with heat shrinkable plastic

Product Measures:

close - \uparrow 77 $^{15}/_{16}$ " \rightarrow 33 $^{11}/_{16}$ " \nearrow 20 18 " open - \uparrow 77 $^{15}/_{16}" \rightarrow$ 33 $^{11}/_{16}" \nearrow$ 76 $^{3}/_{16}"$

Box Measures:

 $\uparrow 5 \frac{3}{16}" \rightarrow 79 \frac{11}{16}" \nearrow 14 \frac{3}{16}"$

Volumes: 01 un. Cubage: 0,0962m³

Peso: 51 kg



DOUBLE BED

- Melamine Particle Board 15mm
- Packaging protected with heat shrinkable plastic

Product Measures:

close - \uparrow 77 $^{15}/_{16}" \rightarrow 57 \frac{5}{16}" \nearrow 22 \frac{5}{8}"$ open - \uparrow 77 $^{15}/_{16}$ " \rightarrow 57 $^{5}/_{16}$ " \nearrow 76 $^{3}/_{16}$ "

Box Measures:

box1 - \uparrow 4 5%" \rightarrow 79 11/16" \nearrow 14 3/16" box2 - \uparrow 4 5%" \rightarrow 58 1%" \nearrow 10 13/16"

Volumes: 02 un. Cubage: 0,1359m³

Peso: 65kg





WHITE



COLORS:















GAMER DESK

- MDP BP 15mm
- Packaging protected with heat shrinkable plastic
- Double cardboard and styrofoam on the tops.

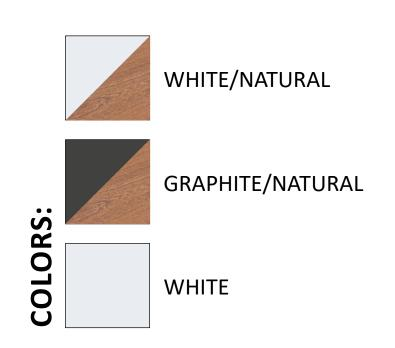
Product Measures: $\uparrow 35" \rightarrow 47 \frac{1}{4}" \nearrow 21 \frac{3}{8}"$


Box Measures: \uparrow 3 % \rightarrow 22 % \rightarrow 3 % \rightarrow 3 % Volumes: 01 un. Peso: 24,7kg



Casa da Serra® 😥 17







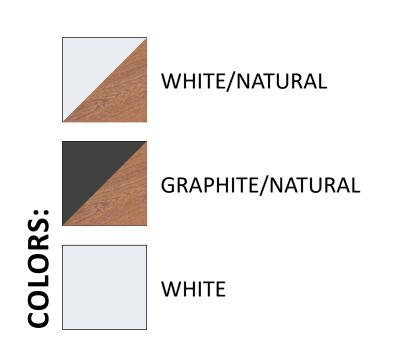
NIGHTSTAND

- High-grade MDF 15mm
- Guava Wood Blade
- Metal Epoxy Painting Feet

Product Measures: \uparrow 24 ½" \rightarrow 22 ½6" \nearrow 14 ¾6"











CHEST OF DRAWERS 04

- High-grade MDF 15mm
- Guava Wood Blade
- Metal Epoxy Painting Feet


Product Measures: $\uparrow 40 \frac{3}{4}$ " $\rightarrow 38$ " $\nearrow 18 \frac{1}{8}$ "













CHEST OF DRAWERS 02+04

- High-grade MDF 15mm
- Guava Wood Blade
- Metal Epoxy Painting Feet

Product Measures: \uparrow 47 ½" \rightarrow 40" \nearrow 18 ½"





24 (CASA DA SERRA" (C) 25



WHITE/NATURAL




GRAPHITE/NATURAL



WHITE







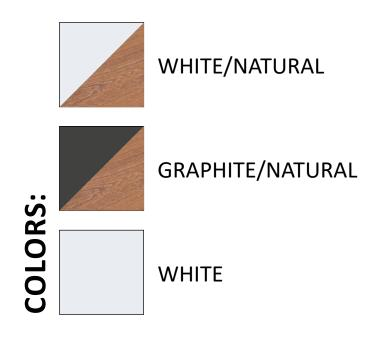
- High-grade MDF 15mm
- Guava Wood Blade
- Metal Epoxy Painting Feet

Product Measures: ↑ 37 ¾" → 55 %" ↗ 18 %"


















CHEST OF DRAWERS 07


- High-grade MDF 15mm
- Guava Wood Blade
- Metal Epoxy Painting Feet


Product Measures: ↑ 34 ½" → 55 %" ↗ 18 ½"












MIRROR

- Mirror 3mm
- High-grade Guava Wood Blade 15mm
- Epoxy Painting Metal Frame

Product Measures: \uparrow 37" \rightarrow 41 ¾" \nearrow 0 $^{13}/_{16}$ "










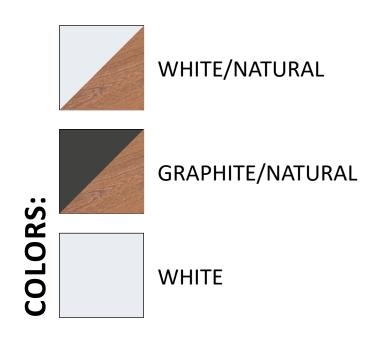


- High-grade MDF 15mm
- Guava Wood Blade
- Metal Epoxy Painting Feet

Product Measures: ↑ 39 ¾" → 31 ½" ↗ 15 ¾"












- High-grade MDF 15mm
- Guava Wood Blade
- Metal Epoxy Painting Feet

Product Measures: \uparrow 31 ½" \rightarrow 66 %" \nearrow 15 ¾"








WHITE/NATURAL



GRAPHITE/NATURAL



WHITE





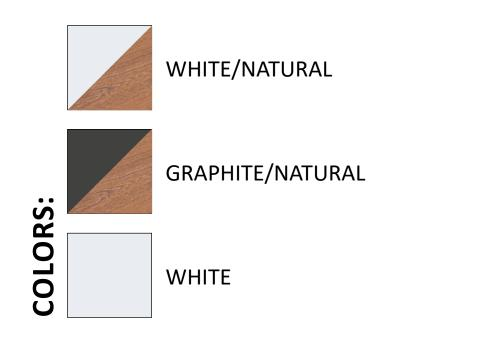


- High-grade MDF 15mm
- Guava Wood Blade
- Metal Epoxy Painting Feet

Product Measures: \uparrow 74 $\frac{3}{4}$ " \rightarrow 41 $\frac{3}{4}$ " \nearrow 15"











TV STAND CONSOLE 03 DRAWERS

- High-grade MDF 15mm
- Guava Wood Blade
- Metal Epoxy Painting Feet

Product Measures: ↑ 23 ¾" → 63" **↗** 15 ¾"











- High-grade MDF 15mm
- Guava Wood Blade
- Metal Epoxy Painting Feet


Product Measures: $\uparrow 17 \%" \rightarrow 35 \%" \nearrow 35 \%"$















- High-grade MDF 15mm
- Guava Wood Blade
- Metal Epoxy Painting Feet

Product Measures: \uparrow 25 5%" \rightarrow 11 13/16" \nearrow 11 13/16"







TV STAND CONSOLE 01 DOORS 02 DRAWER

- Solid pine wood
- Metallic hardware
- Natural and Black Wax Painting
- Solid wood feet

Product Measures: \uparrow 31 ½" \rightarrow 37 5%" \nearrow 15 ¾"

Box Measures: $\uparrow 7 \frac{11}{6}$ " $\rightarrow 18 \frac{11}{16}$ " $\nearrow 38 \frac{9}{16}$ "

Volumes: 01 un. Cubage: 0,0941m³

Peso: 25,4 kg



TV STAND CONSOLE 02 DOORS 02 DRAWER

- Solid pine wood
- Metallic hardware
- Natural and Black Wax Painting
- Solid wood feet

Product Measures: $\uparrow 31 \frac{1}{2}$ " $\rightarrow 55 \frac{1}{6}$ " $\nearrow 15 \frac{3}{4}$ "

Box Measures:

 \uparrow 6 $\frac{5}{16}$ " \rightarrow 18 $\frac{11}{16}$ " \nearrow 56 $\frac{3}{4}$ "

Volumes: 01 un. Cubage: 0,1100m³

Peso: 39 kg







WRITING DESK

- Solid pine wood
- Metallic hardware
- Natural and Black Wax Painting
- Solid wood feet

Product Measures: \uparrow 30 ½" \rightarrow 55 ½" \nearrow 23 ½"

Box Measures:

 \uparrow 3 %6" \rightarrow 20 %" \nearrow 35 %"

Volumes: 01 un. Cubage: 0,0431m³

Peso: 15 kg







TV STAND CONSOLE 02 DOORS 01 DRAWER

- Solid pine wood
- Metallic hardware
- Natural and Black Wax Painting
- Solid wood feet

Product Measures: \uparrow 19 %" \rightarrow 55 %6" \nearrow 14 %6"

Box Measures: $\uparrow 5 \%$ " $\rightarrow 15 \%$ " $\nearrow 56 \%$ "

Volumes: 01 un.

Cubage: 0,0845m³

Peso: 27 kg

SIDE TABLE

- Solid pine wood
- Metallic hardware
- Natural and Black Wax Painting
- Solid wood feet

Product Measures: \uparrow 19 $\frac{11}{16}$ " \rightarrow 19 $\frac{11}{16}$ " \nearrow 19 $\frac{11}{16}$ "

Box Measures: $\uparrow 4 \%" \rightarrow 18 \%" \nearrow 20 \%"$ Volumes: 01 un.

Cubage: 0,0255m³

Peso: 7 kg



COFFEE TABLE

- Solid pine wood
- Metallic hardware
- Natural and Black Wax Painting
- Solid wood feet

Product Measures: \uparrow 15 $\frac{3}{4}$ " \rightarrow 35 $\frac{1}{16}$ " \nearrow 19 $\frac{1}{16}$ "

Box Measures: $\uparrow 3 \frac{3}{4}" \rightarrow 20 \frac{3}{8}" \nearrow 36 \frac{5}{16}"$ Volumes: 01 un. Cubage: 0,0453m³

Peso: 15 kg



